

DESIGNER BATHROOM FURNITURE ALWAYS IN STYLE

BELMONT 900









www.ledinaustralia.com.au

BELMONT

The Belmont unit is a blend of the classic and contemporary design.

White gloss cabinet with grooved fronts.

Choice of Solid Surface bench tops in 12mm or 20mm, choice of basins.

Infinity Moulded solid surface top option, white or pebble.

Available in 900mm. Brushed gold handle option



^{*} see basin page for full collection

ON COUNTER CERAMIC BASINS



PETITE ENSUITE 405 X 110 X 95



PAIGE ENSUITE 425 x 310 X 125



CHEZ 400 X 400 X 120



CLASSIC 500 x 310 x 120



HALO 360r X 130



PYE 370r X 125



SARINA 500x350x90



KONA 500x380x120



EGG 415x330x140

ON COUNTER CERAMIC BASINS



MINI ERIN-EDGE 310r X 110



MINI ERIN 310r x100



ANITA 400r x 110



ERIN EDGE 370r X 120



ERIN 370r X 120



DARIA 500x340x110



CRUZE -EDGE 460x325x140



CRUZE 460x325x140



EMILY 525x300x115



32mm Plug and waste required

SEMI INSET CERAMIC BASINS



VANESSA SEMI INSET 450r X 50 out



TATUM SEMI INSET 405r x 65 out



VIOLA SEMI INSET 530x340 x 65 out



BAILEY SEMI INSET 480 x 300 X 60 out



CANDY SEMI INSET 450r x 65 out



Infinity solid surface top

The Infinity top adds that extra touch of style and sophistication to your bathroom cabinet.


The "Infinity" is a Fully Moulded solid surface top made in a one piece mould. Soft to the touch and extremely durable.

Available in Matt White or Pebble. Available NO tap hole, 1th or 3th 900mm, 20mm thick.





PEBBLE



MATT WHITE



BENCHTOP MOUNTED

SOLID SURFACE basins

Extensive range of solid surface basins to compliment your choice of bathroom furniture

5 year warranty. Some basins available in Matt White, Pebble, Snow and Concrete finish



REGAL 500 X 350 X 140



MATT WHITE



MARCO 505 X 355 X 110



PEBBLE



SNOW





CONCRETE MATT WHITE



EMILIO 505 X 355 X 110



PEBBLE



SNOW





CONCRETE MATT WHITE



BECCA 415r X 90



MATT WHITE

SOLID SURFACE basins



SIA

PEBBLE: LDASIAP-BO MATT WHITE: LDASIAW-BO





SIARA

PEBBLE: N/A SNOW: N/A

MATT WHITE: LDASIARAW-BO

310R SEMI INSET 45MM OUT



ABBY

PEBBLE: N/A SNOW: N/A

MATT WHITE: LDABBYW-BO

470 X 345 SEMI INSET 45MM OUT



ELSA

PEBBLE: LDAELSAP-BO SNOW: LDAELSAS-BO MATT WHITE: LDAELSAW-BO

450x310x150 SEMI INSET 50MM OUT



LAYLA

PEBBLE: N/A SNOW: N/A

MATT WHITE: LDALAYLAW-BO

390R X 160 SEMI INSET 50MM OUT




BENCH TOP COLOURS

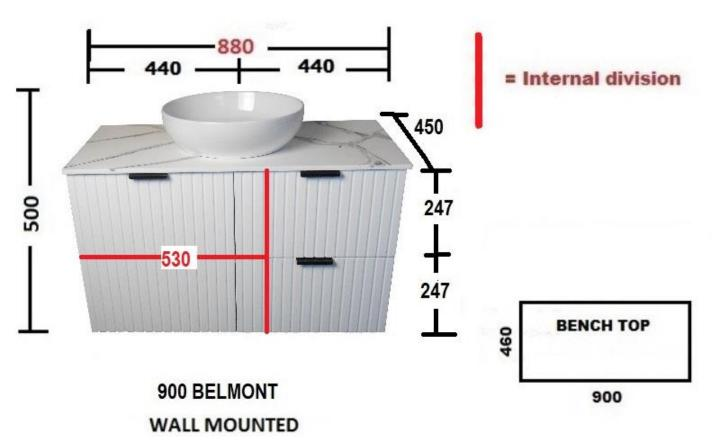
12MM SOLID SURFACE BENCH TOP COLOURS



20MM SOLID SURFACE BENCH TOP COLOURS



Printing processes impose limitations on exact colour reproductions. Images are representative of colours only. Actual colour should be checked at your local stockist







Warehouse and contact details

Unit 11, 274 -276 Hoxton Park Rd Prestons NSW All mail to P.O Box 364 Padstow NSW 2211

Fax: 02 858 289 81

Email: sales@ledinaustralia.com.au
Website: www.ledinaustralia.com.au

Warranty information

Ledin Australia Pty Ltd warrants the products we distribute for the period of five years from the date of purchase. Ledin Australia Pty Ltd will at its discretion, pursuant to its obligations under the competition and consumers act 2010: repair or replace the defective product or parts.

ALL ITEMS MUST BE INSPECTED THOUROUGHLY BEFORE INSTALLATION. FOR FAULTS OR DAMAGE. IF A FAULT IS FOUND IMMEDIATELY NOTIFY LEDIN AUSTRALIA OR YOUR PLACE OF PURCHASE. THE ITEM MUST NOT BE INSTALLED WITHOUT AUTHORITY FROM LEDIN AUSTRALIA PTY LTD. NO CLAIMS WILL BE ACCEPTED WITHOUT THIS AUTHORITY

This warranty does not cover damage by improper installation, neglect or misuse, improper care and maintenance, water damage and natural causes such as sunlight or excessive humidity. It should be noted that all cabinets are manufactured from water resistant materials but are **not waterproof**. All care must be taken immediately to dry any spillage of water that may gain entry to the cabinet. All claims for warranty should be reported to the original place of purchase with a copy of purchase receipt. Cabinets must <u>not</u> be affixed in by tiles, and cabinets must be installed in such a way that they can be removed if required without disturbing any tiles. Cabinets must be protected from water from baths and showers by protective screens. **CABINETS MUST BE SCREWED TO THE WALL**

Regulation 90 of the ACL 2010 states: Our goods come with guarantees that that cannot be excluded under the Australian consumer law. You are entitled to a replacement or refund for a major failure and for compensation for any other reasonably foreseeable loss or damage. You are also entitled to have the goods repaired or replaced if the goods fail to be of acceptable quality and the failure does not amount to a major failure.